Plastic: Key Stage 1

Student activities

SUPPORTED BY











You choose... (1)



Look at these pictures. Draw a smiley face next to the one you think is better for the environment.

You choose... (2)




Cook at these pictures. Draw a smiley face next to the one you think is better for the environment.



Look at these pictures. Draw a smiley face next to the one you think is better for the environment.

You choose... (4)



Cook at these pictures. Draw a smiley face next to the one you think is better for the environment.

You choose... (5)









Look at these pictures. Draw a smiley face next to the one you think is better for the environment.

Compare a plastic shopping bag to a cotton bag.

Use bags that are about the same size.



How many wooden bricks can it hold?



How much sand can it hold?



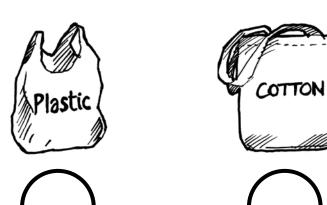
Is the bag waterproof?



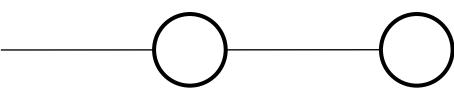
Which bag do you think will last longer?

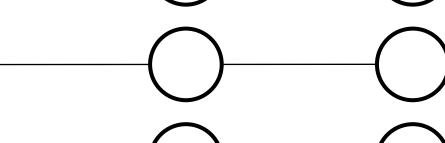


Draw a smiley face on the bag you think is best.









Look at this picture and talk about what you think is happening.

How does this picture make you feel? What does this picture make you want to do?

Draw a face that shows how you feel.

Use the word lists opposite to help you finish the sentences.



Feelings Actions happy help tidy sad upset recycle unhappy tell curious shout pleased smile angry cry surprised clean relaxed learn peaceful reuse

This makes me feel....

Look at this picture and talk about what you think is happening.

How does this picture make you feel? What does this picture make you want to do?

Draw a face that shows how you feel.

Use the word lists opposite to help you finish the sentences.



Feelings Actions happy help tidy sad upset recycle unhappy tell curious shout pleased smile angry cry surprised clean relaxed learn peaceful reuse



This makes me feel....

Look at this picture and talk about what you think is happening.

How does this picture make you feel? What does this picture make you want to do?

Draw a face that shows how you feel.

Use the word lists opposite to help you finish the sentences.



Feelings Actions happy help tidy sad upset recycle unhappy tell curious shout pleased smile angry cry surprised clean relaxed learn peaceful reuse



This makes me feel....

Look at this picture and talk about what you think is happening.

How does this picture make you feel? What does this picture make you want to do?

Draw a face that shows how you feel.

Use the word lists opposite to help you finish the sentences.



Feelings Actions happy help tidy sad upset recycle unhappy tell curious shout pleased smile angry cry surprised clean relaxed learn peaceful reuse



This makes me feel....

Look at this picture and talk about what you think is happening.

How does this picture make you feel? What does this picture make you want to do?

Draw a face that shows how you feel.

Use the word lists opposite to help you finish the sentences.



Feelings Actions happy help tidy sad upset recycle unhappy tell curious shout pleased smile angry cry surprised clean relaxed learn peaceful reuse

This makes me feel....

Look at this picture and talk about what you think is happening.

How does this picture make you feel? What does this picture make you want to do?

Draw a face that shows how you feel.

Use the word lists opposite to help you finish the sentences.



Feelings Actions happy help tidy sad upset recycle unhappy tell curious shout pleased smile angry cry surprised clean relaxed learn peaceful reuse



This makes me feel....

Look at this picture and talk about what you think is happening.

How does this picture make you feel? What does this picture make you want to do?

Draw a face that shows how you feel.

Use the word lists opposite to help you finish the sentences.



Feelings Actions happy help tidy sad upset recycle unhappy tell curious shout pleased smile angry cry surprised clean relaxed learn peaceful reuse

This makes me feel....

Look at this picture and talk about what you think is happening.

How does this picture make you feel? What does this picture make you want to do?

Draw a face that shows how you feel.

Use the word lists opposite to help you finish the sentences.



Feelings Actions happy help tidy sad upset recycle unhappy tell curious shout pleased smile angry cry surprised clean relaxed learn peaceful reuse



This makes me feel....

Future hopes.

What do you think the world would look like if we used less plastic? What are your hopes for a greener world with less plastic?

Think about the natural environment, your home, the shops and your school. What will they look like?

Draw some of your ideas you can be as creative as you like. You can add labels if you like.